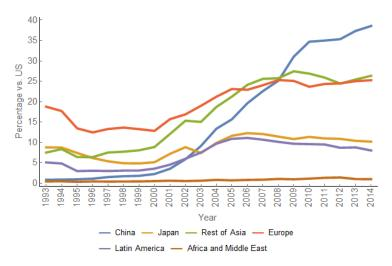


#### Disclaimer

The views expressed in this presentation are those of the author and do not reflect the official policy of Banco de México.

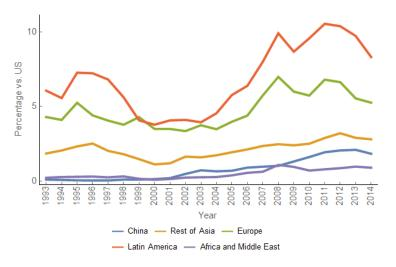
### The Value of the US Trade and Mexico

 The share of the value of trade with the US was around 49% for imports in 2014. In 1993, this share was 71%.



### The Value of the US Trade and Mexico

 The share of the value of trade with the US was around 83% for exports in 2014. In 1993, this share was 89%.

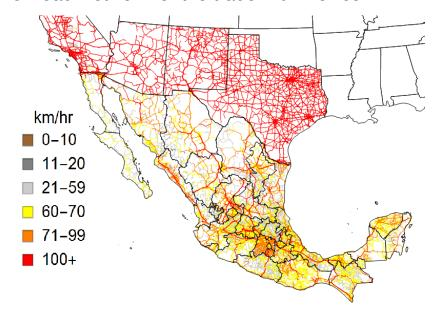


## Port of Entry/Exit to and from Mexico

 The number of Mexican trade partners and their importance has increased, but the relative use of sea ports, a "natural" door to and from our country, is low. Land crossing dominates the field.

2014	Pacific Ocean	Gulf of Mexico	Land Crossing	Others	TOTAL
Imports%					
(Exports%)					
North	1.08 (1.12)	6.17 (8.77)	42.09 (69.49)	2.00 (3.50)	51.3 (82.88)
America					
China	4.98 (1.15)	0.27 (0.14)	8.64 (0.07)	2.68 (0.14)	16.56 (1.50)
Rest of Asia	5.05 (1.29)	0.37 (0.15)	6.91 (0.19)	1.86 (0.57)	14.18 (2.21)
Europe	0.30 (0.33)	7.26 (3.74)	2.26 (0.34)	2.48 (1.27)	12.30 (5.68)
Latin	0.77 (1.82)	1.49 (3.02)	1.22 (1.19)	0.40 (0.44)	3.88 (6.47)
America					
Africa and	0.32 (0.14)	0.86 (0.93)	0.35 (0.05)	0.20 (0.13)	1.73 (1.25)
Middle East					
TOTAL	12.50 (5.84)	16.42 (16.76)	61.46 (71.33)	9.61 (6.05)	100 (100)

## The Road Network for the trade with Mexico



### The Road Network for the trade with Mexico



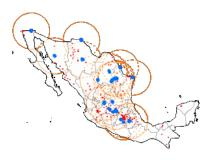
## The Road Network for the trade with Mexico



# Manufacturing Clusters

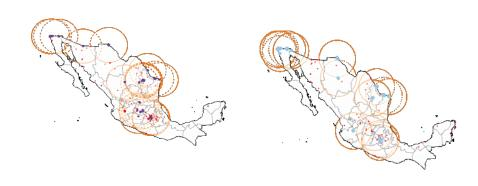
Aerospace Industry vs Car Industry





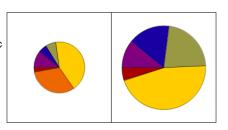
# Manufacturing Clusters

Electric vs Electronic Industry




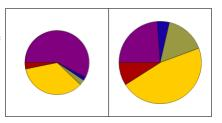
- Trade volume and industry share (exports vs. imports, 2014), by port of entry/exit
- Port of Manzanillo



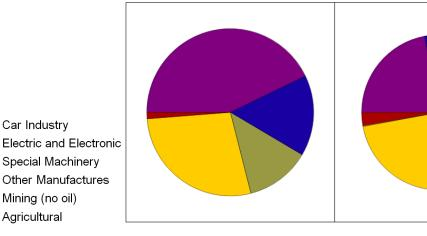


- Trade volume and industry share (exports vs. imports, 2014), by port of entry/exit
- Port of Veracruz





- Trade volume and industry share (exports vs. imports, 2014), by port of entry/exit
- Laredo



- Trade volume and industry share (exports vs. imports, 2014), by port of entry/exit
- Laredo

