## West Texas & Southern New Mexico Economic Update

Marycruz De León

Senior Economic Analyst

October 19, 2017

\*The views expressed are my own and do not necessarily reflect official positions of the Federal Reserve System\*

#### EL PASO BRANCH



## Outline

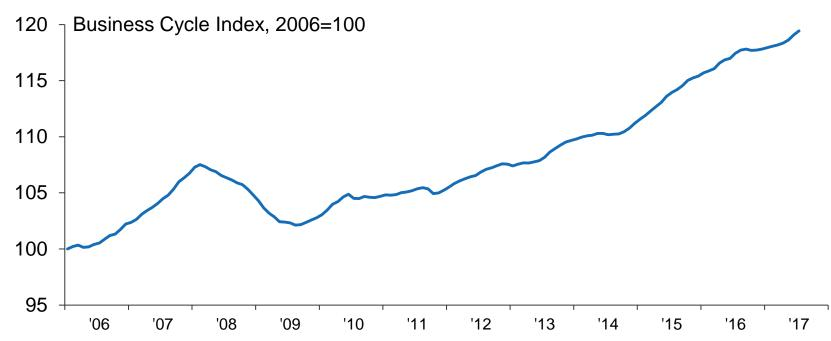
- El Paso Economic Update
- Southern New Mexico Economic Update



## El Paso Economic Update

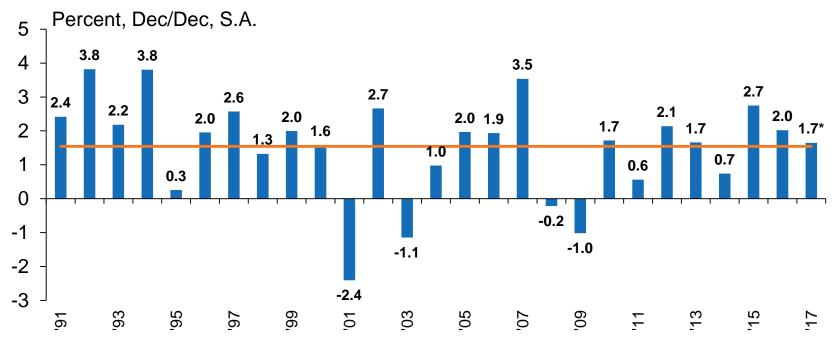
- U.S. economy on solid footing
- Mexico's economy continues expanding in the second quarter
- Solid maquiladora activity continues to boost regional growth
- El Paso retail sales weathering the strong Dollar better than in prior years
- Government employment in El Paso holds steady

## El Paso economy expanding



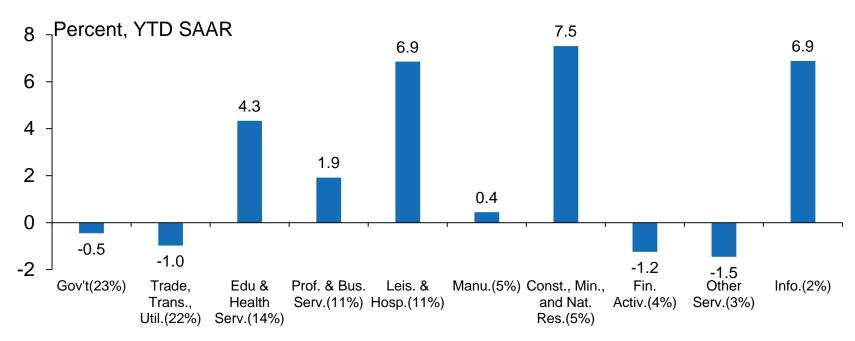
Note: The index reflects broad movements in local economic conditions. It is constructed based on the aggregated movements in the local area unemployment rate, nonagricultural employment, inflation-adjusted wages, and inflation-adjusted retail sales. Source: Federal Reserve Bank of Dallas

## El Paso employment growth on par with long-term average



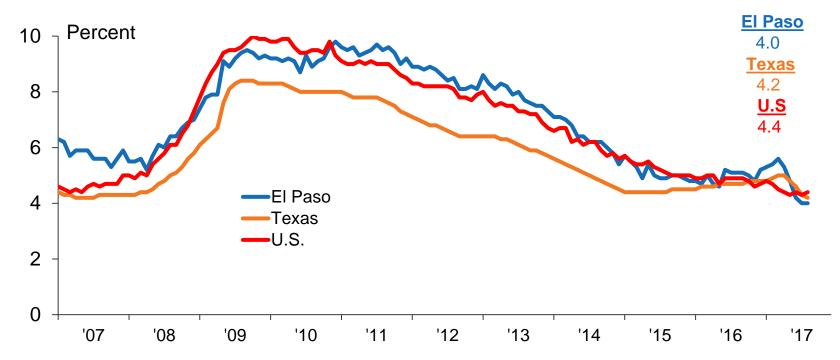
\*YTD seasonally adjusted annualized rate from December 2016 to August 2017 Source: Bureau of Labor Statistics, Federal Reserve Bank of Dallas

## **Construction posts strongest gain**



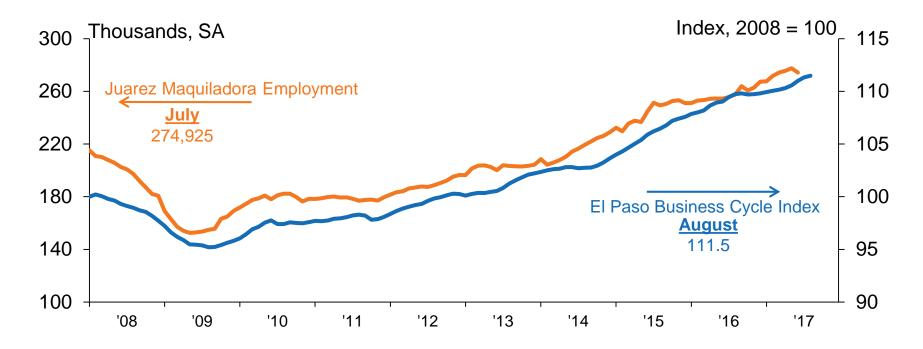
\*YTD seasonally adjusted annualized rate from December 2016 to August 2017 Source: Bureau of Labor Statistics, Federal Reserve Bank of Dallas

## El Paso unemployment – lowest level since 1990



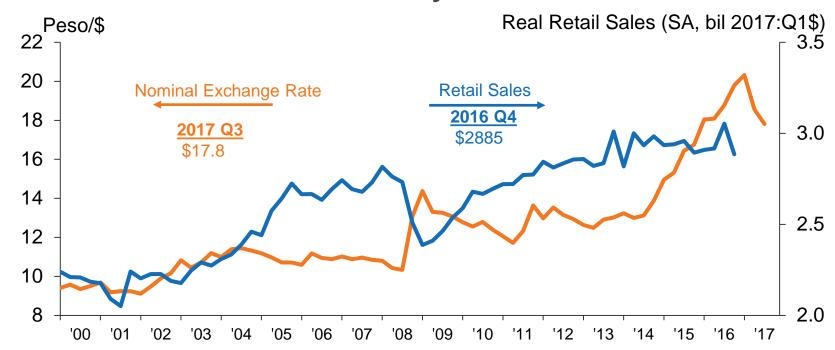
Source: Bureau of Labor Statistics, Federal Reserve Bank of Dallas

## El Paso follows the maquiladora industry



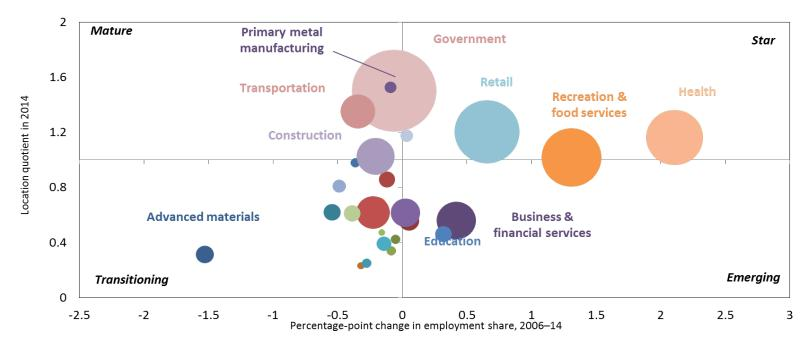
Source: Instituto Nacional de Estadística, Geografía e Informática (INEGI), Federal Reserve Bank of Dallas

# El Paso retail sector is weathering the strength of the dollar fairly well



Source: Texas Comptroller of Public Accounts, Federal Reserve Board

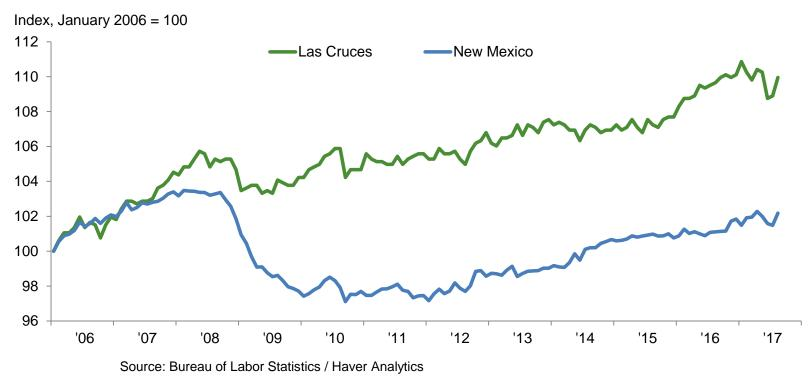
# Fast-growing Health cluster, a new pillar for regional economy



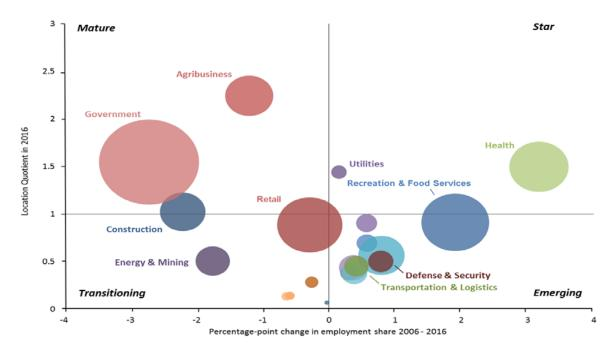
Note: Bubble size represents cluster share of metropolitan statistical area employment. Source: "At the Heart of Texas: Cities' Industry Clusters Drive Growth" Federal Reserve Bank of Dallas, February 2016;

## **Southern New Mexico**

### Las Cruces employment stagnates

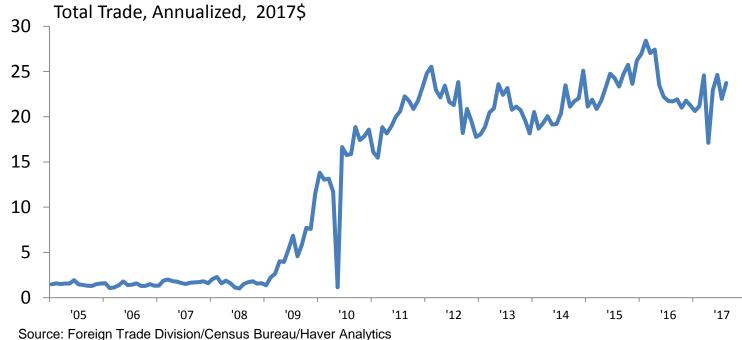


### **Government, Largest Cluster**



NOTE: Bubble size represents cluster share of metropolitan statistical area employment. SOURCE: Bureau of Labor Statistics; authors' calculations.

### Trade through Santa Teresa up since 2009



Source. Toreign Trade Division/Gensus Dureau/Traver Analytics

## **Concluding Remarks**

- El Paso economy posted solid growth in 2016 and first half of 2017
  - Headwinds: government budget, U.S. auto sales, uncertainty regarding trade policy
  - **Tailwinds**: strong manufacturing activity in Mexico, construction, expansion of healthcare sector
- Southern New Mexico
  - Headwinds: government budgets, uncertainty regarding trade policy
  - Tailwinds: growing industrial base in Santa Teresa, growing metro exports

## West Texas & Southern New Mexico Economic Update For more information visit www.dallasfed.org